

Edexcel Economics A-level Unit 3: Business Behaviour

Topic 3: Market Structures and Contestability

3.4 Monopoly

Notes

🕟 www.pmt.education

▶ Image: Contraction PMTEducation



Characteristics of monopoly:

- Monopolies can be characterised by:
 - Profit maximisation. A monopolist earns supernormal profits in both the short run and the long run.
 - Sole seller in a market (a pure monopoly)
 - o High barriers to entry
 - o Price maker
 - Price discrimination
- In the UK, when one firm dominates the market with more than 25% market share, the firm has monopoly power. For example, Google dominates the search engine market, with 90% share.
- Monopoly power can be gained when there are multiple suppliers. If two large firms in an oligopoly (several large sellers) have greater than 25% market share, they are said to have monopoly power. For example, Sainsbury's and Asda have more than 25% market share combined, so they are said to have monopoly power.
- There are very few examples of pure monopolies, but several firms have monopoly power.
- Monopoly power is influenced by factors such as:
 - **Barriers to entry:** The higher the barriers to entry, the easier it is for firms to maintain monopoly power. Examples of barriers to entry which can maintain monopoly power are:
 - Economies of scale: As firms grow larger, the average cost of production falls because of economies of scale. This means existing large firms have a cost advantage over new entrants to the market, which maintains their monopoly power. It deters new firms from entering the market, because they are not able to compete with existing firms.
 - Limit pricing: This involves the existing firm setting the price of their good below the production costs of new entrants, to make sure new firms cannot enter profitably.
 - Owning a resource: Early entrants to a market can establish their monopoly power by gaining control of a resource. For example, BT

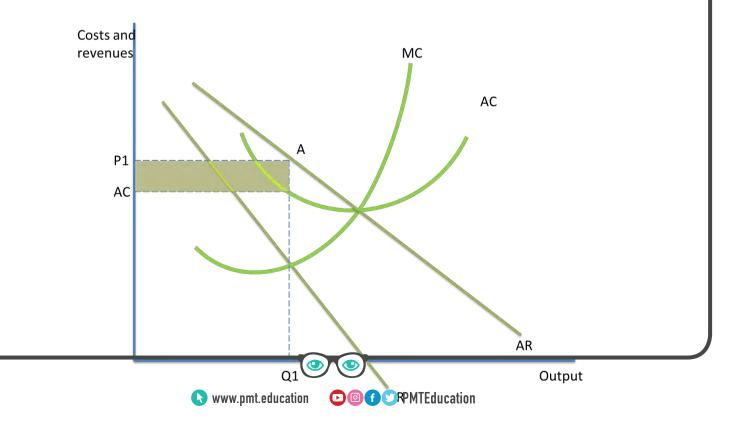


owns the network of cables so new firms would find it very difficult to enter the market.

- Sunk costs: If unrecoverable costs, such as advertising, are high in an industry, then new firms will be deterred from entering the market, because if they are unable to compete, they do not get the value of the costs back.
- Brand loyalty: If consumers are very loyal to a brand, which can be increased with advertising, it is difficult for new firms to gain market share.
- **Set-up costs:** If it is expensive to establish the firm, then new firms will be unlikely to enter the market.
- **The number of competitors:** The fewer the number of firms, the lower the barriers to entry, and the harder it is to gain a large market share.
- **Advertising:** Advertising can increase consumer loyalty, making demand price inelastic, and creating a barrier to entry.
- **The degree of product differentiation:** The more the product can be differentiated, through quality, pricing and branding, the easier it is to gain market share. This is because the more unique the product seems, the fewer competitors the firm faces.

Profit maximising equilibrium:

- A monopolist earns supernormal profits in both the short run and the long run. This is at the point MC = MR, so the monopolist produces an output of Q1 at a price of P1.
- The shaded rectangle shows the area of supernormal profits.

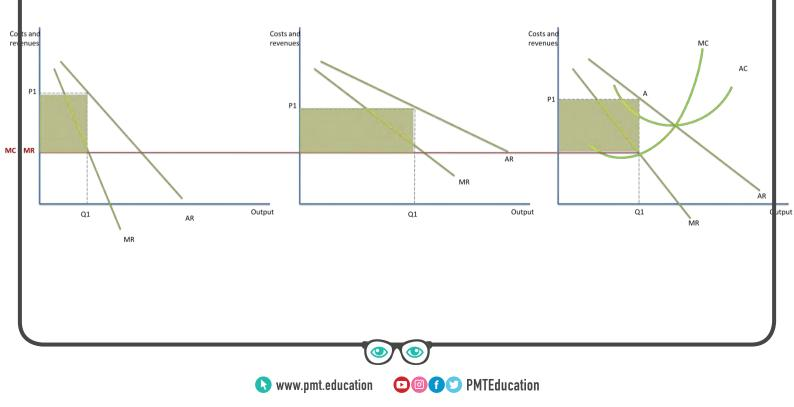




- Since the firm is the sole supplier in the market, the firm's cost and revenue curve is the same as the industry's cost and revenue curve. Firms are price makers in a monopoly.
- P>MC in the diagram, due to profit maximisation which occurs at MC = MR, so there is allocative inefficiency in a monopoly.
- AR > AC, so there are supernormal profits

Third degree price discrimination:

- Price discrimination occurs in a monopoly, when the monopolist decides to charge different groups of consumers different prices, for the same good or service. This is not for cost reasons.
- Usually, demand curves of different elasticities exist with each group of consumers. This allows the market to be split and different prices to be charged. It must not cost the monopolist much to split the market; otherwise, it will not be financially worthwhile.
- The diagram shows the different price elasticities in a market, which might mean the monopolist charges different prices. A market with an elastic demand curve (the second graph) will have a lower price, while a market with an inelastic demand curve will have a higher price (first graph). The third graph shows the firm's costs and revenues. The area of supernormal profit is represented by the yellow shaded rectangle.





- By charging different prices, the monopolist can maximise their overall profits.
- There are three degrees of price discrimination, but only the third degree is required for the Edexcel specification:
 - First degree price discrimination is when each consumer is charged a different price. For example, a lawyer might charge a high income family more than a low income family.
 - Second degree price discrimination is when prices are different according to the volume purchased. For example, with gas.
 - Third degree price discrimination is when different groups of consumers are charged a different price for the same good or service. For example, the higher price at peak times on trains is a form of third degree price discrimination, because generally, a different group of consumers (usually commuters) use trains at peak times, than off-peak times. Similarly, adults, students and children pay different prices to see the same film at a cinema. It costs the cinema the same to show the film, but the consumers have been divided into groups based on age.

	Costs	Benefits
Consumers	Usually, price discrimination results in a loss of consumer surplus. Since P > MC, there is a loss of allocative efficiency.	Consumers could benefit from a net welfare gain as a result of cross subsidisation, if they receive a lower price.
	It strengthens the monopoly power of firms, which could result in higher prices in the long run for consumers.	Some consumers, who were previously excluded by high prices, might now be able to benefit from the good or service. For example, drug companies might charge consumers with higher incomes more for the same drugs, so that the less well-off can also access the drugs at a lower price. This can yield positive externalities.
Producers	If it is used as a predatory	Producers make better use

DOG PMTEducation



 -resources-tuition-courses
pricing method, the firm of spare capacity.
could face investigation by
the Competition and The higher supernormal
Markets Authority. profits, which result from
price discrimination, could
It might cost the firm to help stimulate investment.
divide the market, which
limits the benefits they If more profits are made in
could gain. one market, a different
market which makes
losses could be cross
subsidised, especially if it
yields social benefits. This
will limit or prevent job
losses, which might result
from the closure of the
loss-making market.

Costs and benefits of monopoly to firms, consumers, employees and suppliers:

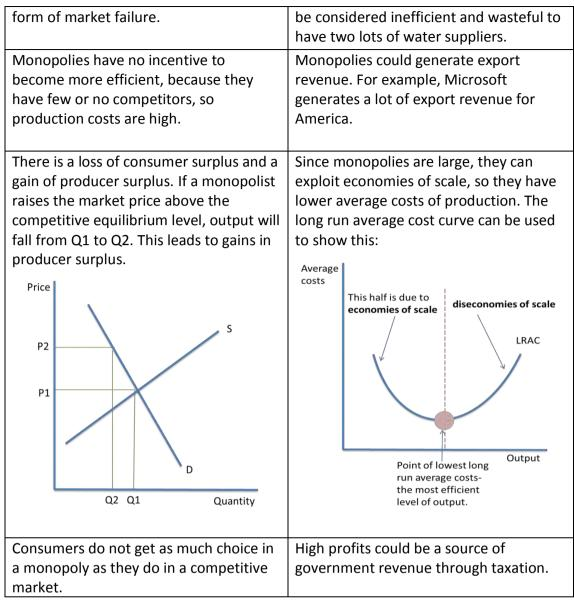
Costs	Benefits
The basic model of monopoly suggests that higher prices and profits and inefficiency may result in a misallocation of resources compared to the outcome in a competitive market.	Monopolies can earn significant supernormal profits, so they might invest more in research and development. This can yield positive externalities, and make the monopoly more dynamically efficient in the long run. There could be more invention and innovation as a result. Moreover, firms are more likely to innovate if they can protect their ideas. This is more likely to happen in a market where there are high barriers to entry, such as in a monopoly.
Monopolies could exploit the consumer by charging them higher prices. This means the good is under-consumed, so consumer needs and wants are not fully met. This loss of allocative efficiency is a	If there is a natural monopoly, it might be more efficient for only one firm to provide the good or service, since having duplicates of the same infrastructure might be wasteful. For example, it might

0

•

www.pmt.education DOO PMTEducation

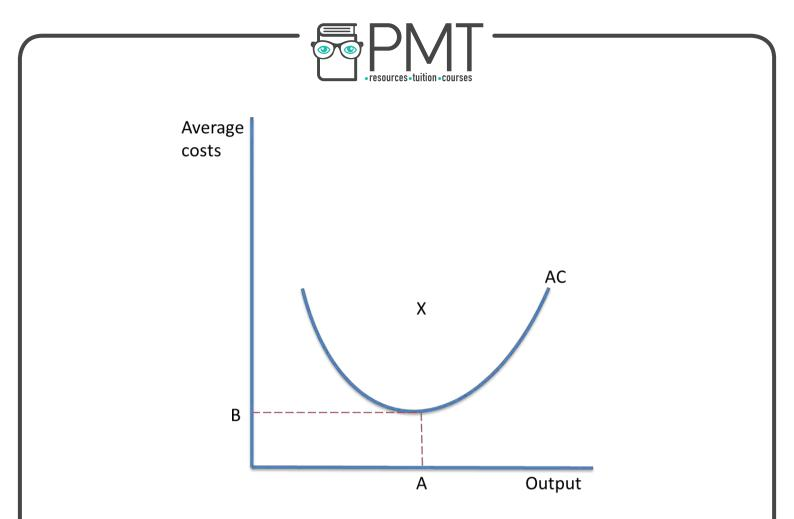




W X-inefficiency:

A firm is x-inefficient when it is producing within the AC boundary. Costs are higher than they would be with competition in the market. The point 'X' on the diagram shows x-inefficiency.

Network www.pmt.education



This could be due to organisational slack, a waste in the production process, poor management, or simply laziness. Monopolies tend to be x-inefficient, since they have little incentive to lower their average costs because of the lack of competition they face.

0

▶ Image: Second Second